

August 1, 2024

श्रावण-कृष्ण पक्ष, द्वादशी विक्रम संवत, २०८१

National Stock Exchange of India Limited "Exchange Plaza" Bandra – Kurla Complex, Bandra (E), Mumbai – 400 051 NSE Code: GHCLTEXTIL

BSE Limited

Corporate Relationship Department, 1st Floor, New Trading Ring, Rotunda Building, P.J. Towers, Dalal Street, Fort, Mumbai – 400 001 **BSE Code: 543918**

Dear Sir/Madam,

Subject: Investors' Presentation – Q1FY25 Business Update

In continuation to our earlier communication dated July 27, 2024 that a conference call to discuss the Q1FY25 result with Mr. R S Jalan, Non-Executive Director, Mr. Raman Chopra, Non-Executive Director, Mr. R Balakrishnan, Chief Executive Officer and Mr. Gaurav V., Chief Financial Officer is scheduled to be held on **Friday, August 2, 2024 at 3.00 PM (IST)**, please find enclosed herewith copy of the financials and other business details for Q1FY25 (i.e. Business Update), which is going to be circulated for the scheduled investors' conference for your reference and record.

Please note that copy of this communication shall also be available on the website of the company (<u>www.ghcltextiles.co.in</u>), BSE Limited (<u>www.bseindia.com</u>) and National Stock Exchange of India Limited (<u>www.nseindia.com</u>).

You are requested to kindly note the same.

Thanking you

Yours faithfully

For GHCL Textiles Limited



Lalit Narayan Dwivedi Company Secretary and Compliance officer Membership No.: FCS10487

Encl: as above





GHCL TEXTILES LIMITED

Q1 FY25 Investor Presentation

August 2024



This presentation and the accompanying slides (the "Presentation"), have been prepared solely for information purposes and do not constitute any offer, recommendation or invitation to purchase or subscribe for any securities, and shall not form the basis or be relied on in connection with any contract or binding commitment whatsoever. No offering of securities of the Company will be made except by means of a statutory offering document containing detailed information about the Company.

This Presentation has been prepared by the Company based on information and data which the Company considers reliable, but the Company makes no representation or warranty, express or implied, whatsoever, and no reliance shall be placed on, the truth, accuracy, completeness, fairness and reasonableness of the contents of this Presentation. This Presentation may not be all inclusive and may not contain all of the information that you may consider material. Any liability in respect of the contents of, or any omission from, this Presentation is expressly excluded.

Certain matters discussed in this Presentation may contain statements regarding the Company's market opportunity and business prospects that are individually and collectively forward-looking statements. Such forward-looking statements are not guarantees of future performance and are subject to known and unknown risks, uncertainties and assumptions that are difficult to predict. These risks and uncertainties include, but are not limited to, the performance of the Indian economy and of the economies of various international markets, the performance of the industry in India and world-wide, competition, the company's ability to successfully implement its strategy, the Company's future levels of growth and expansion, technological implementation, changes and advancements, changes in revenue, income or cash flows, the Company's market preferences and its exposure to market risks, as well as other risks. The Company's actual results, levels of activity, performance or achievements could differ materially and adversely from results expressed in or implied by this Presentation. The Company assumes no obligation to update any forward-looking information contained in this Presentation. Any forward-looking statements and projections made by third parties included in this Presentation are not adopted by the Company and the Company is not responsible for such third party statements and projections.

Management Commentary





Commenting on the performance, Mr. R. S. Jalan, said GHCL Textiles is a leading yarn manufacturer and exporter in India, with advanced facilities in Tamil Nadu specializing in high-quality, finer count yarns. Recently, we expanded into the fabric segment, leveraging our expertise in cotton coverage and maintaining a lean cost structure. With 62MW of green assets meeting 72% of our energy needs, we emphasize efficiency and sustainability.

The textile industry has faced demand headwinds, with international cotton prices dropping more sharply than domestic prices. The duty structure on imported cotton is a competitive disadvantage for the Indian industry in the exports market. While Bangladeshi exporters struggle, India's textile industry stands to gain, despite some capacity challenges. There's a widespread belief that the sector is poised for recovery, though the timing remains uncertain.

With a robust balance sheet, we have committed over Rs. 1,000 crores in investments, of which Rs. 350 crores have already been deployed. Our expansion includes adding 25,000 spindles with a capital outlay of Rs. 215 Crores. This expansion is expected to be completed by May-2025, along with further investments in knitting, weaving, and dyed fabric production. we want to provide ready to cut fabric to our end customers.

Driven by operational excellence and strong customer relationships, our consistent performance positions us advantageously. These initiatives will further broaden our product portfolio, enhance margins, and boost returns for our shareholders.

What Set Us Apart: USP





Catering to strategic customers to meet their specific requirements.



Gradually shift from commodity yarn to value added yarn segments.



- Industry leading productivity with utilization of over 99% even in adverse market conditions.
- Deep understanding of cotton crop and its coverage.



Lean cost structure with focus on power, labour and admin expenses. 62MW renewable energy assets catering to 72% of energy requirements. 80% trained and committed women work force.



Strong Balance Sheet to support sustainable and inclusive growth

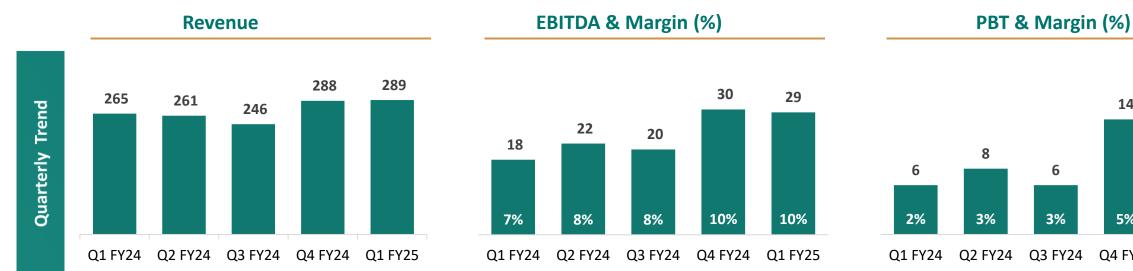
Financial Performance

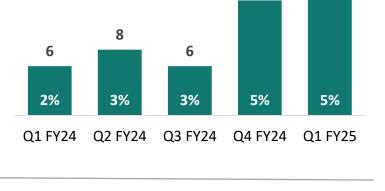


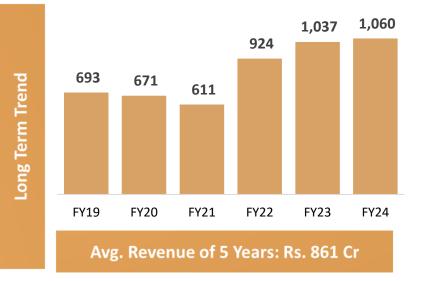
14

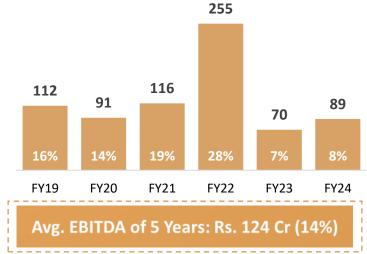
In Rs. Cr

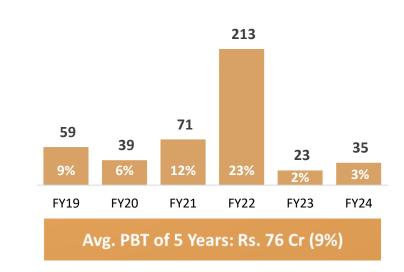
16







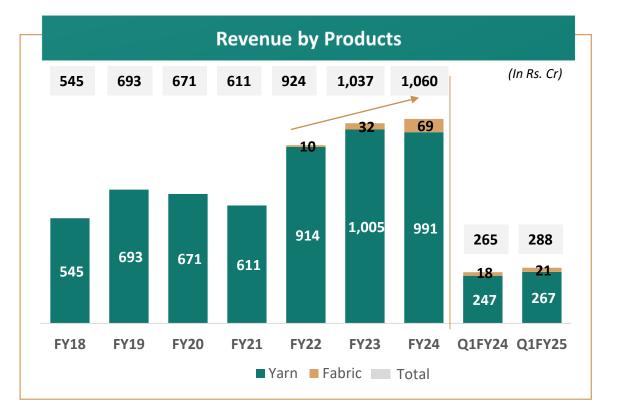


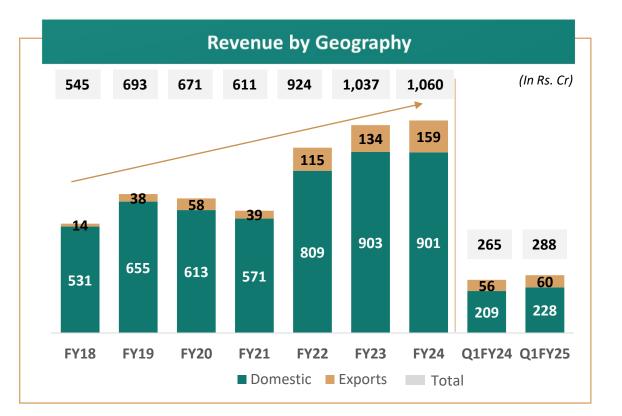


Note: (1) Before demerger, GHCL Textile was part of the merged entity. (2) Revenue and EBITDA numbers include other income.

Revenue Diversification







- Strategically increased the revenue mix of value-added products such as knitted and griege fabric, and exports
- This strategic move is to effectively mitigate market fluctuations and enable a stable margin visibility.
- Endeavour is to continue this diversification going forward as well.

Note: Before demerger, GHCL Textile was part of the merged entity.

Q1 FY25 Performance - Results



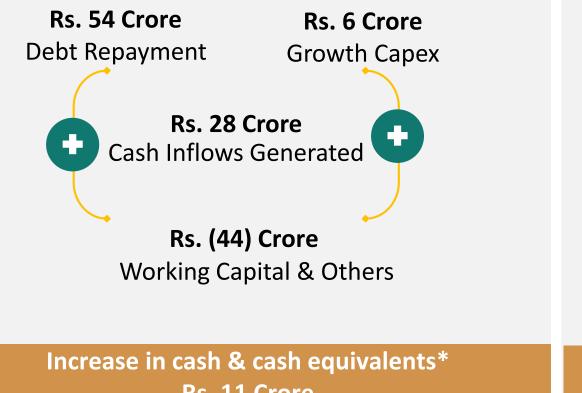
In Rs. Cr

Particulars	Q1FY25	Q4FY24	QoQ	Q1FY24	YoY
Total Income	289	288	0.4%	265	9%
COGS	193	194	(1%)	188	3%
Gross Profit	96	94	2%	77	25%
Gross Profit (%)	33%	33%	41 bps	30%	393 bps
Employee Cost	17	17	2%	15	15%
Power, Fuel & Water Expense	18	17	6%	22	(19%)
Other Expenses	31	31	2%	22	39%
Total Expenditure	66	64	3%	59	12%
EBIDTA	29	30	(1%)	18	65%
EBIDTA Margin (%)	10%	10%	20 bps	7%	340 bps
Interest	1	2	(56%)	2	(36%)
Depreciation	13	13	(4%)	11	19%
РВТ	16	14	10%	6	179%
Tax Expense	4	4	(5%)	1	163%
PAT	12	10	15%	4	185%
PAT Margin (%)	4%	4%	53 bps	2%	250 bps

Note: Before demerger, GHCL Textile was part of the merged entity.



Efficient Capital Allocation – Q1 FY25



Gross Debt Rs. 18 Crore

Net Cash Surplus Rs. 5 Crore

Net Debt to Equity

Rs. 11 Crore


Closing cash & cash equivalents* Rs. 23 Crore

Note: *Cash and cash equivalents consists of cash, bank and current investments.

Strategic Priorities



- Vertical integration of the yarn manufacturing to include knitted, weaving and dyed fabrics, which yields superior margins and integration with existing business.
- Enhancement of Green energy portfolio to 75 MW (from 62 MW currently) to cater up to 85% of our energy requirement.
- These initiatives will be margin and Return accretive. Long term EBITDA margins shall be in 17-20% range.





Capex

Project Description	Current Status	Project Cost (Rs. Cr)	Timeline	Implication
25k Spindles capacity addition	Ongoing	215	Q2 FY2026	Expected to generate revenue of Rs. 250 Cr

- Signed MoUs for Rs. 1035 Cr investment with the Government of Tamil Nadu.
- Of this, Rs. 360 Cr has already been invested in building new capacity of modern 40k spindles along with solar power.
- Now 25k spindles expansion project is underway with a capex outlay of Rs. 215 Cr.
- Thereafter, plan to setup knitting, weaving, and dyed fabric production capacities.
- We want to cater the requirements of our customers such that the ready to cut fabric can be delivered to them.
- These initiatives will significantly expand our product portfolio, leading to higher scale, better margins and increased returns on capital, ultimately resulting in better returns for our shareholders.

Sustainable Energy Solution: Guiding Path to Excellence



Several Initiatives Focused on ESG:

- **Renewable Energy:** caters to 72% of energy consumption
- Environment:
 - Significant savings in purchased electricity through usage of renewable electricity
 - Saving from water recycling and rain water harvesting
- Impactful CSR Initiatives by GHCL Foundation Trust:
 - Promoting sustainable Agriculture and Animal Husbandry practices.
 - Prioritizing Health initiatives for community well-being.
 - Dedicated to Women Empowerment and Education.





Positive Impact of Union Budget & Government Announcements



	Commerce and Industry Ministry		
Higher Allocation	Skill & Innovation	Custom Duty	Infrastructure
Higher allocation for the Ministry of Textiles from Rs 3400 Crore in FY24 to Rs 4400 Crore in FY25 to stipulate government focus on expanding and strengthening the textile and garment sector	Enhanced allocations to specialised programmes aim to boost skills and innovation, driving the development of high- value textile products	Reduction of custom duty on Methylene Diphenyl Diisocyanate (MDI) for the manufacture of spandex yarn to 5.0% from 7.5%	"The government is setting up 12 new industrial parks across the country and has 5-6 mega textile parks lined up." Minister of Commerce and Industry Piyush Goyal, 30-Jul- 2024

We believe that the Union Budget has several measures aimed at enhancing competitiveness, boosting exports and modernizing the industry, which will have long term positive impact on the Indian textile sector.





COMPANY OVERVIEW

An Introduction to GHCL Textiles



FY24CapacitiesRevenue: ₹ 1060 CrRing Spindles: 2.25 lacGross Margin: 31%Rotors: 3,320EBITDA Margin: 8%Vortex: 4805 Yr Avg. Margins: 14%TFO Spindles: 5,760

~50% Revenue from Value Added Products

98%+ Capacity Utilisation

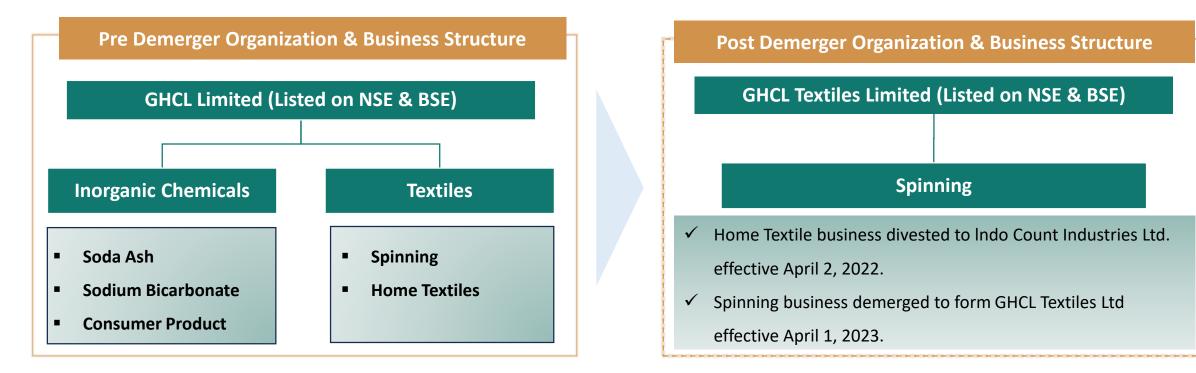
300+ Customers ₹ 60 Cr Net Debt
₹ 1586 Cr Capital Employed
(Mar-24)

- Journey started with acquisition of sick spinning unit in 2002, turnaround to one of the most reputed mills in southern India.
- 2 State-of-the-art manufacturing infrastructure with cuttingedge textile machinery located in the state of Tamil Nadu.
- Producers of high-quality tailor made yarns, including GIZA, SUPIMA, Australian, and CmiA Yarn, catering to domestic and international markets.
- Committed to sustainability with substantial green energy assets providing cost benefits as well.



Organization & Business Structure





Demerger Rationale

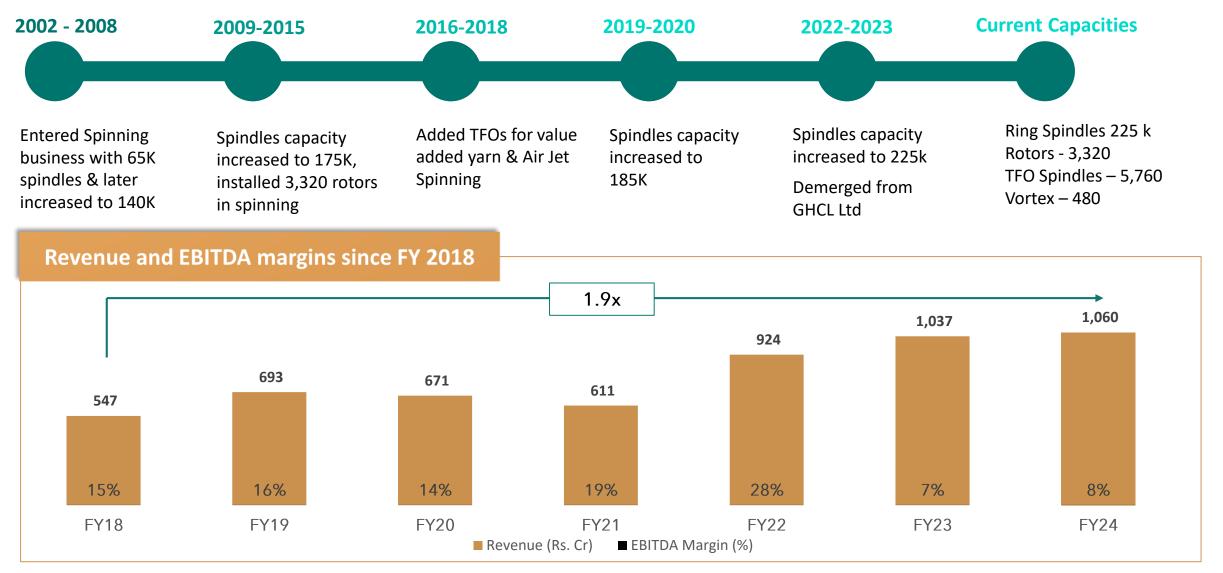
- Simplified Corporate Structure
- Maximizing Shareholders Value
- Focused Growth Prospects

Segments

- Yarn
- Knitted Fabric
- Griege Fabric

Decade-long Expertise in Spinning: Focused on Value Creation





Note: EBITDA margins in FY22 was robust at 28% while in FY23 and FY24 was lower on account of headwinds faced by the industry. Note: Before demerger, GHCL Textile was part of the merged entity.

16



Fully Equipped

10+ Years

Long Standing Relationship with Several Key Customers

- 38,000 MTPA yarn production
- Culture for developing valueadded products leading to value creation
- Cost benefits driven by a deeply ingrained cost-conscious culture

Product Basket

- Wide range of products form commodity to value-added
- Tailor-made products to suit specific applications
- Further expanding product portfolio to be one stop shop

Premium Quality

- Producers of high-quality yarns, including GIZA, SUPIMA, Australian, & CmiA Yarn, catering to domestic & international markets.
- Adhering to global standards & international best practices

Quality Assurance

- Machines equipped with latest online quality monitoring systems
- Certified member of USTERIZED brand which is a symbol of excellence in spinning

Serviceability

- Single-step service process for Customers while following the problem through to its resolution
- Outstanding customer service experience to build trusting relationships

Traceability

 Developed a traceability platform for premium products, offering details on source locations, environmental and social impact to customers.

Superior Customer Base






Superior Credibility Through Several Certifications





Key Product Offerings





Yarn Type	Range	End Use
100% cotton combed Compact Hosiery yarn from Indian, US and Australian Mix	25s to 60s	Knitting
100% cotton combed compact yarn from Indian, US, Australian, Supima and Giza Mix	30s to 170s	Weaving
Polyester /Cotton & Cotton/Polyester blended Hosiery yarn	25s to 40s	Knitting
PV/PC/100% Polyester normal and Fancy Yarns	25s to 70s	Weaving
100% cotton open end Indian/Contamination Free Yarn	10s to 32s	Knitting / Weaving
100% VSF Vortex and Ring Spun Yarn	30s to 40s	Knitting / Weaving
Micro Modal, Tencel SIRO and its blend yarn	40s to 80s	Knitting / Weaving
100% Cotton TFO yarn in all Mix	2/30s to 2/170s	Weaving

Preferred supplier to premium customers both at domestic and international level with varied portfolio offerings

Experienced Leadership Team



Resilient and Skilled Management Team



MR. R. BALAKRISHNAN CEO



MR. GAURAV V CFO



MR. D. RAMESH BABU OPERATIONAL HEAD



MR. N. RAJAGOPAL TECHNICAL HEAD



MR. LALIT DWIVEDI COMPANY SECRETARY

Experienced and Accomplished Board of Directors					
MR. ANURAG DALMIA	MR. R. S. JALAN	MR. RAMAN CHOPRA	MR. NEELABH DALMIA		
CHAIRMAN	NON- EXECUTIVE DIRECTOR	NON- EXECUTIVE DIRECTOR	NON- EXECUTIVE DIRECTOR		
MR. ARUN KUMAR JAIN (Ex-IRS)	DR. MANOJ VAISH	MR. RAVINDRA SINGH (Justice Rtd.)	MRS. VIJAYLAXMI JOSHI (Ex-IAS)		
INDEPENDENT DIRECTOR	INDEPENDENT DIRECTOR	INDEPENDENT DIRECTOR	INDEPENDENT DIRECTOR		

Contact Us:

Mr. Manu Jain GHCL Textiles Limited Tel: +91-7042310002 Email: manujain@ghcl.co.in

Investor Relations Go India Advisors

Name: Ms. Devyanshi Dave Tel: +91-9892330743 Email: devyanshi@goindiaadvisors.com

Name: Mrs. Sheetal Khanduja Tel: +91-9769364166 Email: sheetal@goindiaadvi<u>sors.com</u>

THANK YOU

